## Student Satisfaction Survey (SSS) Government Degree College Kokernag

509 responses

## Name the Student.

509 responses

Seerat jan

Aadil ahmad sheergojr

Mehwish jan

Shufali shabir

Saqlain Rehman wani

Arbina iqbal

Fazil Bashir

lqra jan

Aira Amin

Danish yousuf lone

Humiyara Rasheed

Yasir Akbar

Neha Rashid

Seerat bilal

Shaziya Akhtar

Simran Rashid

Rozy Jan

Naseer Ahmad bhat

Mairfat Hussain Bhat

Danish Bashir Ganie

Suhaib mushtaq

Bazila jan

Yasmeena akhter

Basit ahmad hajam

Sheebu farooq

Mukhtar Ahmad Dar

Sajad Ahmad Mir

Jahangir Ahmad Bhat

UMAR FAROOQ BHAT

Abid ahmad bhat

**Ovais Ahmad Malik** 

Suhail

FAIZAN MAJEED DAR

ASMAT JAN

fehid ul salam parray

Danish yousuf lone

Tanzeela Haseen

Lubna hussain

Tabasum gull

Saboor Ahmad Sheikh

Shafeeq hussain malik

Gowsiya gull

Basit bilal dar Shaista jan Sumaira Rafiq Sameera farooq Tehleela Jan Gazala Manzoor Rimla iqbal Hilal Ahmad Dar Majid Bashir Khan Sahira Rasheed Sweeka manzoor Nimra yousuf Tehleela jan Aakash Mohi Ud Din Jaffar ahmad gojar dar Humira Rashid Owais Ahmad Khan Sahiba Rahman Shobey Hassan Rohi jan Bisma jan Moin ahmad lone

Humaira Ayoub

Asmat Afzal

Ismat Ara

Uroosa jan

Mahpara sabdar

humiRa shabir

Khushboo jan

**BISMA JAN** 

Hashmi irshad

Mehkey rasheed

Junaid imtiyaz

Aaqib hussain wani

Satisfactory

Adil ah dar

Talib Hussain Dar

Hifzan fayaz

SHABEER AHMAD KHOKHER

Anzar Bilal

Suhail ahmad dar

Ummer gulzar ganie

Asif

Faizan Ahmad teeli

Abrar Mushtaq bhat Mariya Batool Asif Ahmad Dar Arsheed Ahmad Khan Sayar rashid Tawheeda Fayaz Sajaad Ahmad Syed Beenish Shaista fayaz AADIL AHMAD DAR ASMA Fayaz Suhail Ahmad Dar Omair Ali Simra jee 315 more responses are hidden Сору Semester 509 responses T 43.4% Ш |||

29.1%

) IV V VI

## Enrolment no / Roll Number

509 responses

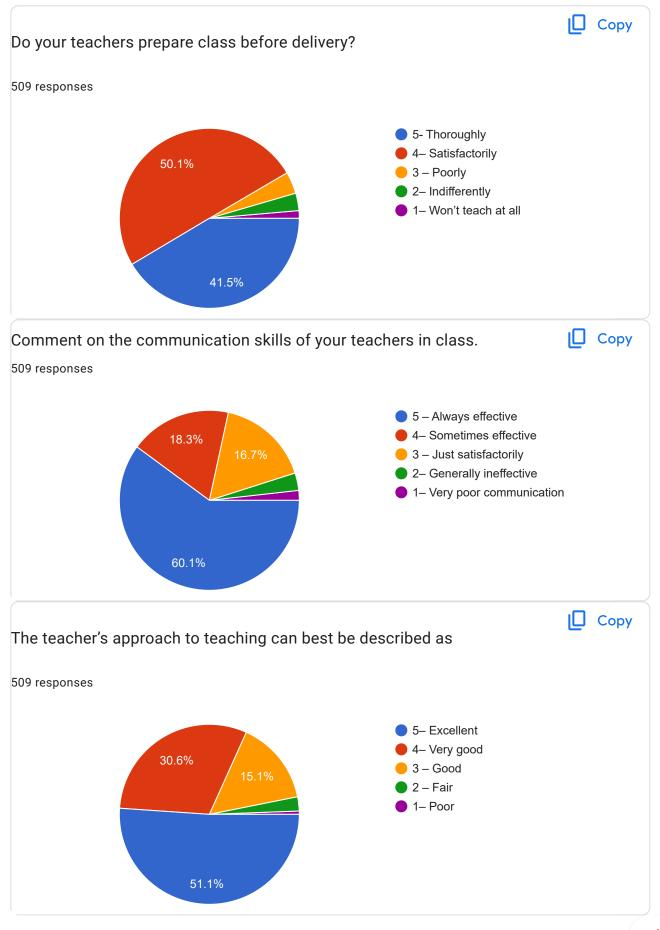
2475 1713
23hs06
23ED18
23ur09
23IS08
1930
1964
23BO28
2552
1062
1955
1712
2051
142
43
23ec47
23EC46
559
2478

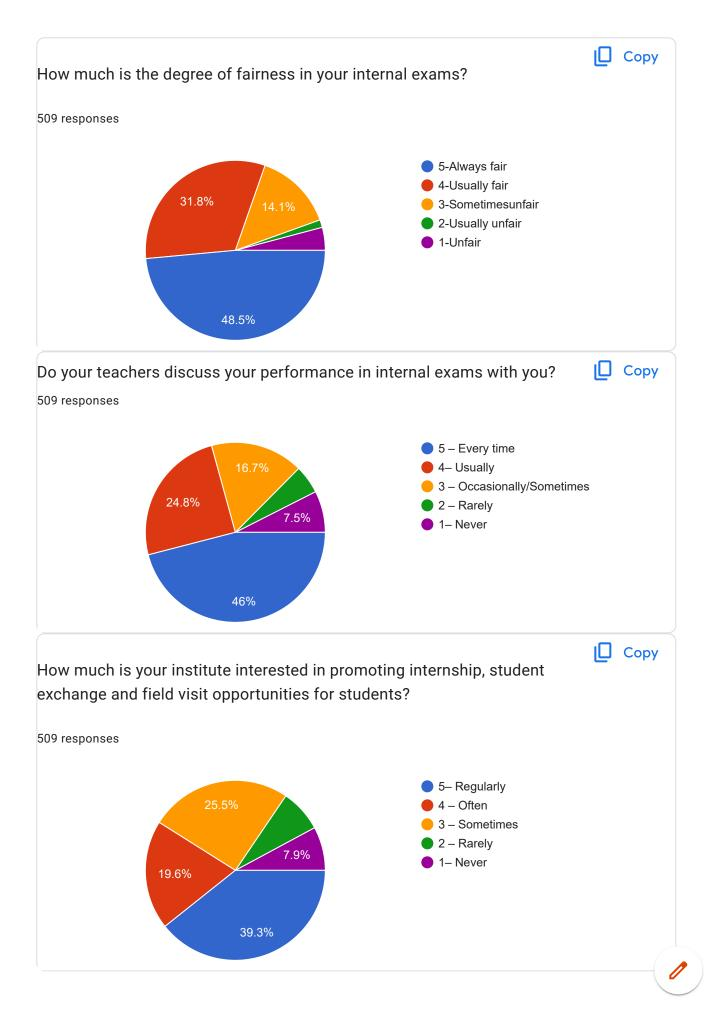
23IS02	
414	
23ur12	
23HS01	
1724	
591	
1939	
1908	
421	
23ps33	
2559	
1928	
23EC41	
23EC07	
742	
1727	
2108	
2063	
292	
4430-KN-2021	
2756	
1736	

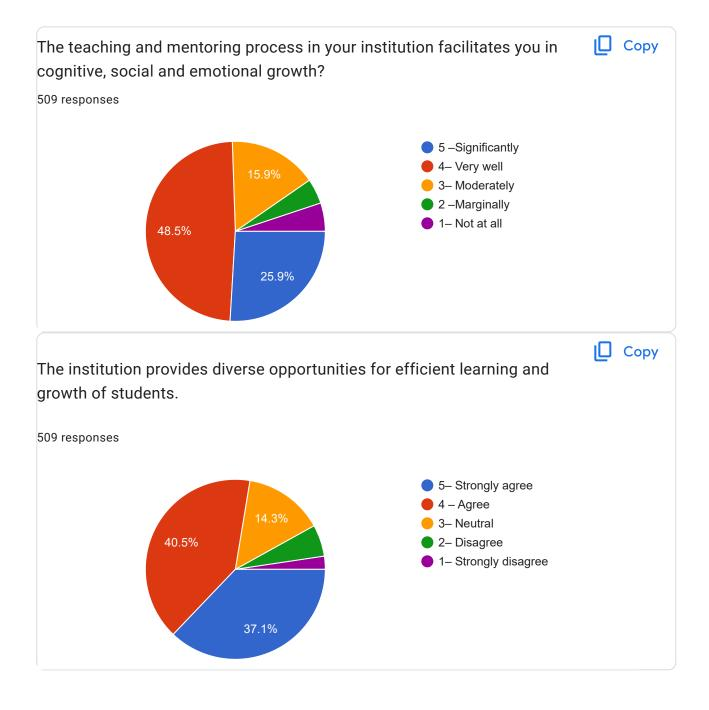
1706	
1731	
2666	
277	
2655	
546	
550	
2207	
2664	
2554	
2102	
2688	
2886	
2427	
1742	
2663	
59	
304	
2433	
478	
1904	
23ec08	4

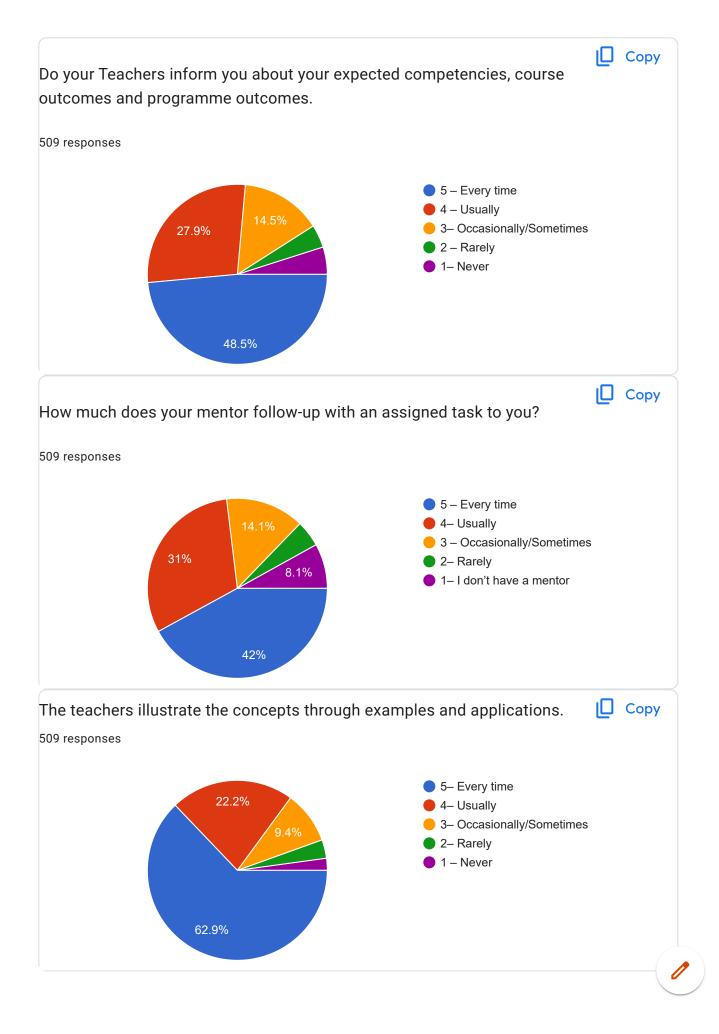
2151
1962
2806
14
13
77
80
23EC15
23zo26
23B004
61
23EC49
1954
23ec14
2885
141
1958
1923
773
2405
175
1063

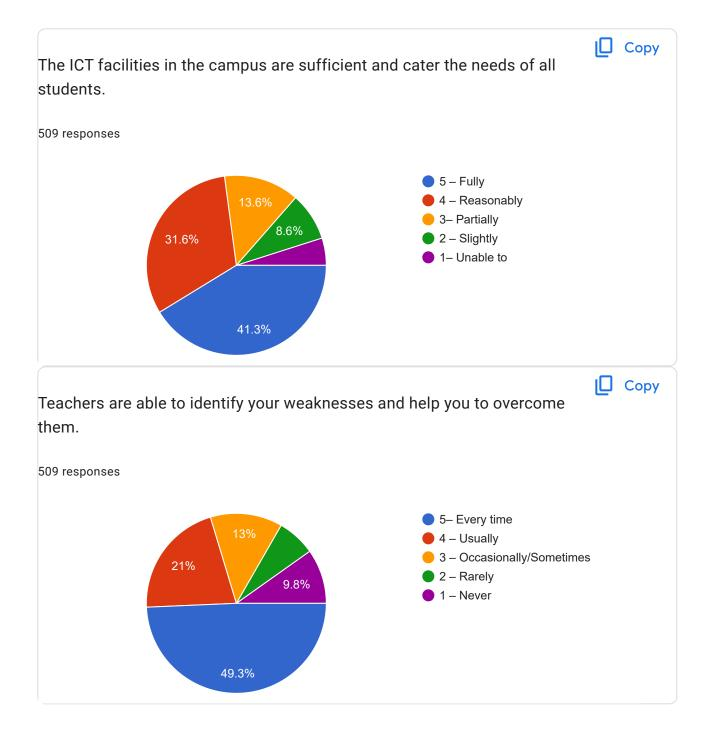
3002 1963 1903 1717 2402 2425 2743 159 2072 508 15 81 2073 2407 278 more responses are hidden Percentage of syllabus covered by teachers on an average? 509 responses 509 responses 509 responses		
1903 1717 2402 2425 2743 159 2072 508 15 81 2073 2407 278 more responses are hidden Percentage of syllabus covered by teachers on an average? 509 responses	3002	
1717 2402 2425 2743 159 2072 508 15 81 2073 2407 278 more responses are hidden Percentage of syllabus covered by teachers on an average? 509 responses	1963	
2402 2425 2743 159 2072 508 15 81 2073 2407 278 more responses are hidden Percentage of syllabus covered by teachers on an average? 509 responses $\int 5 - 75 \ln 100\%$ $4 - 50 \ln 75\%$ $3 - 25 \ln 50\%$ $2 - 20 \ln 75\%$ $3 - 25 \ln 50\%$ $2 - 20 \ln 75\%$ $3 - 25 \ln 50\%$ $2 - 10 \ln 25\%$	1903	
2425 2743 159 2072 508 15 81 2073 2407 278 more responses are hidden Percentage of syllabus covered by teachers on an average? 509 responses $\int 5 - 75 to 100\%$ 4 - 50 to 75% 3 - 25 to 50% 3 - 25 to 50%	1717	
2743 159 2072 508 15 81 2073 2407 278 more responses are hidden Percentage of syllabus covered by teachers on an average? 509 responses $\int 5 - 75 to 100\%$ 4 - 50 to 75% 3 - 25 to 50% 2 - 210 to 25% 1 - 01 to 10%	2402	
159 2072 508 15 81 2073 2407 278 more responses are hidden Percentage of syllabus covered by teachers on an average? 509 responses	2425	
2072 508 15 81 2073 2407 278 more responses are hidden Percentage of syllabus covered by teachers on an average? 509 responses	2743	
508 15 81 2073 2407 278 more responses are hidden Percentage of syllabus covered by teachers on an average? 509 responses	159	
15 81 2073 2407 278 more responses are hidden Percentage of syllabus covered by teachers on an average? 509 responses	2072	
81 2073 2407 278 more responses are hidden Percentage of syllabus covered by teachers on an average? 509 responses	508	
2073 2407 278 more responses are hidden Percentage of syllabus covered by teachers on an average? 509 responses 0 = 5 - 75 to 100% $0 = 5 - 75 to 100%$ $0 = 3 - 25 to 50%$ $0 = 2 - 10 to 25%$ $0 = 1 - 01 to 10%$	15	
2407 278 more responses are hidden Percentage of syllabus covered by teachers on an average? 509 responses	81	
278 more responses are hidden Percentage of syllabus covered by teachers on an average? 509 responses	2073	
Percentage of syllabus covered by teachers on an average? 509 responses	2407	
Percentage of syllabus covered by teachers on an average? 509 responses	278 more responses are hidden	
<ul> <li>5 - 75 to 100%</li> <li>4 - 50 to 75%</li> <li>3 - 25 to 50%</li> <li>2 - 10 to 25%</li> <li>1 - 01 to10%</li> </ul>	Percentage of syllabus covered by teachers on an average?	🗋 Сору
17.9% <ul> <li>4-50 to 75%</li> <li>3 - 25 to 50%</li> <li>2-10 to 25%</li> <li>1-01 to 10%</li> </ul>	509 responses	
17.9% <ul> <li>4-50 to 75%</li> <li>3 - 25 to 50%</li> <li>2-10 to 25%</li> <li>1-01 to 10%</li> </ul>	<b>5</b> 75 to 100%	
32.2% 32.2% 3 - 25 to 50% 2 - 10 to 25% 1 - 01 to 10%		
• 1- 01 to10%	● 3 – 25 to 50%	
41.1%		
41.1%		
	41.1%	

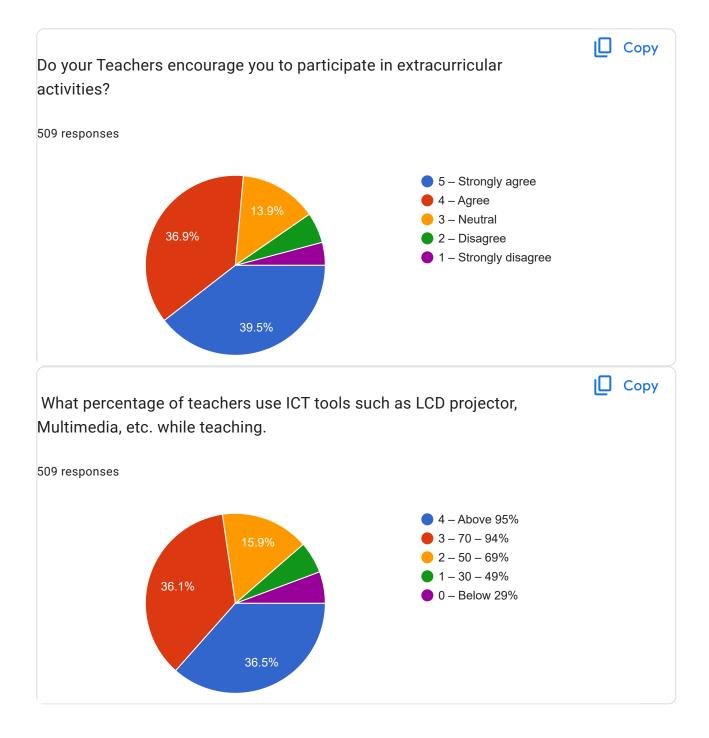


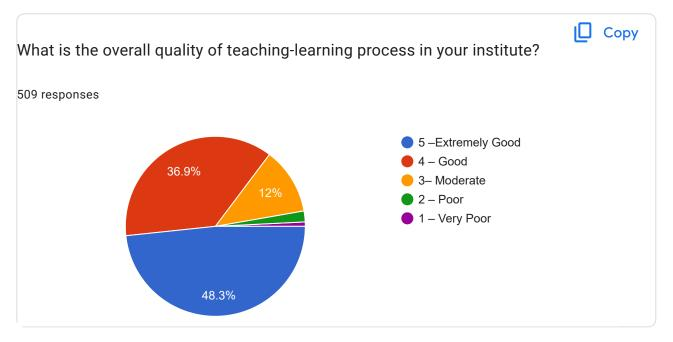












This content is neither created nor endorsed by Google. Report Abuse - Terms of Service - Privacy Policy

## Google Forms